Optional External

Pilot Port

1-5/16-12 UNF • Q_{max} 120 l/min (32 GPM) • p_{max} 350 bar (5100 PSI)

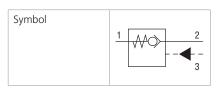
Technical Features

- Hardened precision parts
- > Sharp-edged steel seats for dirt-tolerant performance
- > Leak-free closing, suitable for fast cycling with long life
- High flow capacity
- > Optional external pilot port
- Optional sealed piston
- > In the standard version, the valve is zinc-coated for 240 h protection acc. to ISO 9227

Functional Description

The valve allows flow to pass from port 2 to 1 while under load normally inhibiting flow from 1 to 2. When pressure is applied at port 3, flow passes from port 1 to 2.

The cartridge valve has a pilot ratio of 3:1, meaning at least one third of the load pressure must be applied at port 3 to open the valve. The check valve is spring closed to secure the holding position in static conditions and without load.



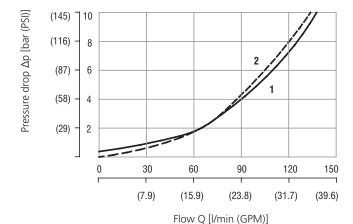
Technical Data

Valve size / Cartridge cavity		1-5/16-12 UNF-2A / S3
Max. flow	l/min (GPM)	120 (31.7)
Max. operating pressure	bar (PSI)	350 (5080)
Pilot ratio		3:1
Fluid temperature range (NBR)	°C (°F)	-20 +90 (-4 +194)
Mass	kg (Ibs)	0.28 (0.62)

		Datasheet	Туре
General information		GI_0060	Products and operating conditions
Valve bodies	In-line mounted	SB_0018	SB-S3*
Cavity details		SMT_0019	SMT-S3*
Spare parts		SP_8010	

Characteristics measured at $v = 40 \text{ mm}^2\text{/s} (195 \text{ SUS})$

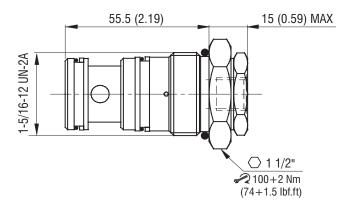
Pressure drop related to flow rate



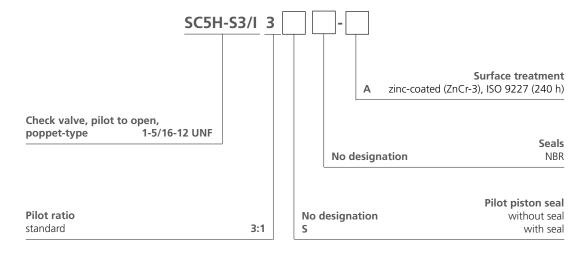
1	free flow (2→1)
2	pilot open (1→2)

Page 1 www.argo-hytos.com





Ordering Code



www.argo-hytos.com Page 2